


## Steps to Linking with Official SAT Practice

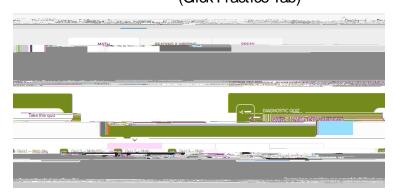
- 1: Visit (https://www.khanacademy.org/sat)
- 2: Have students dick on
- 3: Students can sign in to Khan Academy using an existing account, Gmail (easiest), Facebook, or create a new account.
  - 4: Once logged in, students will have two options to choose from:
- A Sign in to College Board.org and send your test results to Khan Academy. OR B Take your first diagnostic quiz (Click Practice Tab)

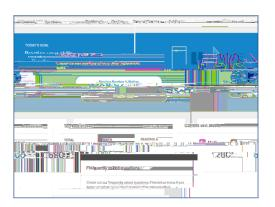












## Additional Information

1. Signing up for a College Board account requires 2. Signing up for Khan Academy (Official SAT Practice: students to provide their given name, date of birth, home address, and an email address. (\*If students already have an account, they will be prompted to connect to that account and if they create a duplicate account accidentally they can contact (866) 433-7728)

https://www.khanacademy.org/sat)) requires logging in using gmail, facebook, or students using another personal email. Using a personal email, will require the students being able to access that email to finalize setting up their account. Students will be prompted to create usernames and passwords during email signup.

Username:	
Password:_	

Username		
Password:		 

## Additional Resources:

https://collegereadiness.collegeboard.org/sat/practice (including daily practice app., full practice tests.) https://collegereadiness.collegeboard.org/sat/k12-educators/advising-instruction/practice-resources.

Student resources: Roadmap to Careers https://collegeboard.roadtripnation.com/

Big Future: https://bigfuture.collegeboard.org/